#### STANDARD FEATURES

- Installer Ready
- · Factory Assembled and Tested
- Commercial Grade Componentry
- · Easy to Install and Service
- · Pre-wired Components
- Fixed Cost Installation Eliminates Field Fabrication
- · Clean Professional Factory Design
- Easy Connection to Thermostats & Additional Zone Valve Actuators
- · Self-Balancing Hydronic System

### **APPLICATION BENEFITS**

- 300psi working pressure for high rise projects
- · Installation ease for multi-unit construction
- · Individual thermostat control per unit
- · Eliminate excess piping, pumps and heat exchangers

### TYPICAL INSTALLATIONS


- Condominiums
- Housing Complexes
- Dormitories
- · High Rise Office Buildings and Apartments
- · Easy system balancing
- · Single point electrical connection

# HEATING CAPACITY (BTU/HR.) FOR KICKSTER WALL-MOUNT (KWM) MODELS

Entering Water Temperature	Water Flow Rate (Gallons Per Minute)							
	1 GPM		2 GPM		3 GPM			
	KWM6	KWM11	KWM6	KWM11	KWM6	KWM11		
120°F	3227	4108	3300	4200	3373	4292		
140°F	4401	5672	4500	5800	4599	5928		
160°F	5575	7237	5700	7400	5825	7563		
180°F	6748	8802	6900	9000	7052	9198		
Pressure Drop (Ft. Head)	0.7	1.0	2.0	3.0	7.2	9.0		

### Box Fits Between Studs: 14.3" Width

(Kickster Wall Mount KWM-11 Shown)



### **COMPONENTS**

- 1. 24V Transformer
- Auto Flow Control Valves With Interchangeable Flow Cartridges for Self-Balanced Systems
- 3. (2) Full Port Ball Valve Shutoffs Ease of System Isolation for Service
- 4. Purge Valve Easy Removal of Air/Sediment
- 5. On/Off Aquastat Ease of Set-Up/Testing and Service
- 6. Stainless Steel Flexible Connectors
- 7. Standard ½" Sweat Connection
- 8. Zone Valve with 24V Actuator (120V Optional, No Transformer)



260 North Elm Street • Westfield, MA 01085 Tel: (800) 762-5005 • Fax: (413) 572-3764 www.turbonicsinc.com





PROJECT:		DATE:		
LOCATION:				
CUSTOMER:_				
ENGINEER:				
SUBMITTED B	Y:			
FOR:	☐ Reference	□ Approval	☐ Construction	
UNIT DESIGNA	ATION:			
SCHEDIII E NI	IMRER.			

## **Valve Control Box Components**

FIGURE 1: Supply Valve Control Assembly

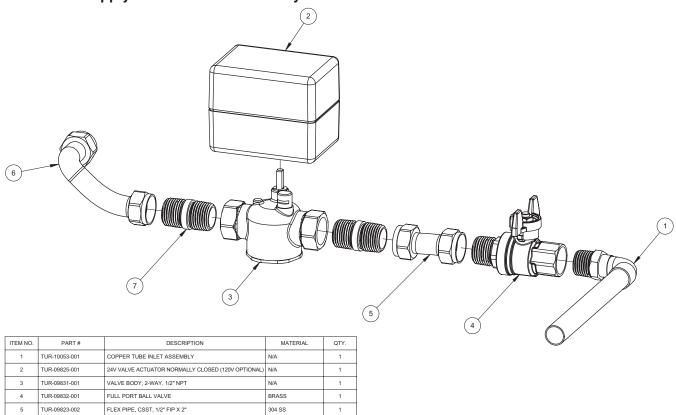
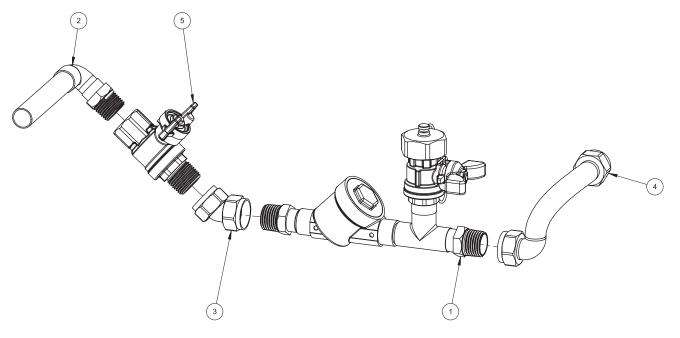


FIGURE 2: Return Valve Control Assembly

FLEX PIPE, CSST, 1/2" FIP X 5"

NIPPLE, CLOSE, 1/2" NPT

TUR-10096-001



BRASS

ITEM NO.	PART# DESCRIPTION		MATERIAL	QTY.
1	TUR-10052-001	FLOW CONTROL AND PURGE VALVE ASSEMBLY	N/A	1
2	TUR-10053-001	COPPER TUBE OUTLET ASSEMBLY	N/A	1
3	TUR-09823-002	FLEX PIPE, CSST, 1/2" FIP X 2"	304 SS	1
4	TUR-09823-005	FLEX PIPE, CSST, 1/2" FIP X 5"	304 SS	1
5	TUR-09832-001	FULL PORT BALL VALVE	BRASS	1